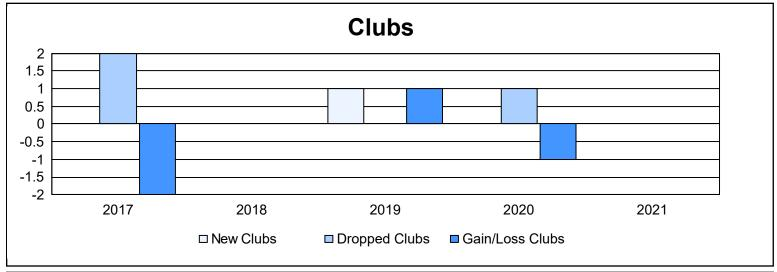
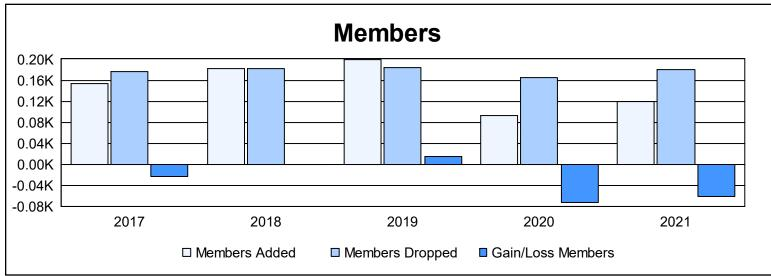
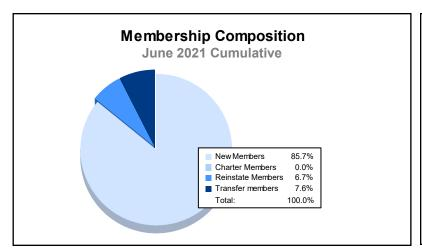
District 19 G

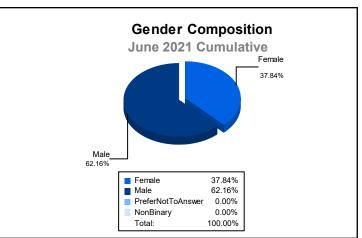
As of June 2021 Cumulative

Year	New Clubs	Dropped Clubs	Gain/ Loss Clubs	New Members	Charter Members	Reinstate Members	Transfer Members	Total Member Added	Total Members Dropped	Gain/ Loss Members
2016-2017	0	2	-2	115	2	10	26	153	177	-24
2017-2018	0	0	0	165	1	6	9	181	182	-1
2018-2019	1	0	1	132	30	33	4	199	184	15
2019-2020	0	1	-1	78	3	7	4	92	165	-73
2020-2021	0	0	0	102	0	8	9	119	180	-61
Average	0	1	0	118	7	13	10	149	178	-29









MBR0065 Page 2 of 2 5/10/2022 2:54:31AM